

# CLF10040T-220M-CA

Applications

Automotive Grade

Feature

Wire Wound

Shield

Magnetic Shield

Ferrite Core

AEC-0200

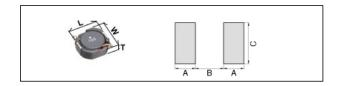
AEC-Q200

Series

CLF-CA Series / CLF10040-CA Type

Status

Production









Size		
Length(L)	10.00mm +/-0.30mm	
Width(W)	9.70mm +/-0.30mm	
Thickness(T)	3.80mm +/-0.30mm	
Recommended Land Pattern (A)	2.50mm Nom.	
Recommended Land Pattern (B)	5.60mm Nom.	
Recommended Land Pattern (C)	3.20mm Nom.	

Electrical Characteristics	
Inductance	22uH +/-20% at 100kHz
Rated Current (L Change) [Typ.]	2.7A (10% Down)
Rated Current (Temperature Rise) [Typ.]	2.2A (30degC Rise)
DC Resistance [Nom.]	55mΩ
DC Resistance [Max.]	66mΩ

Other		
Operating Temp. Range (Including Self-Temp. Rise)	-40 to 105degC	
Soldering Method	Reflow, Iron Soldering	
AEC Q200	Yes	
Packing	Blister (Plastic)Taping [330mm Reel]	
Package Quantity	800Pcs Min.	
Weight	1.3g	

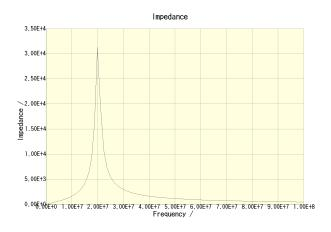
<sup>•</sup>This PDF document was created based on the data listed on the TDK Corporation website.

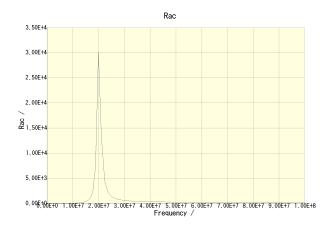
<sup>•</sup>All specifications are subject to change without notice.



## CLF10040T-220M-CA

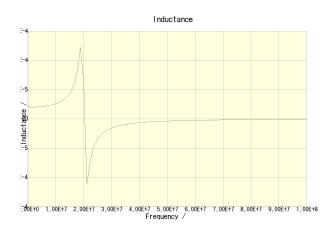
## Characteristic Graphs (This is reference data, and does not guarantee the product's characteristics.)

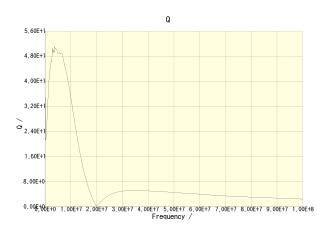




### CLF10040T-220M-CA

CLF10040T-220M-CA





CLF10040T-220M-CA

CLF10040T-220M-CA


<sup>•</sup>This PDF document was created based on the data listed on the TDK Corporation website.

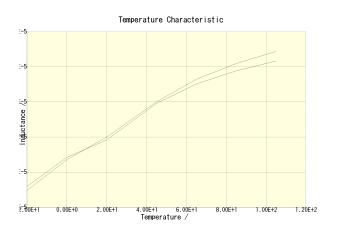
<sup>•</sup>All specifications are subject to change without notice.



# CLF10040T-220M-CA

Characteristic Graphs (This is reference data, and does not guarantee the product's characteristics.)





CLF10040T-220M-CA(DC = 0A)

CLF10040T-220M-CA(DC = 1.1A)

Temperature Rise by DC

no data available

<sup>•</sup>This PDF document was created based on the data listed on the TDK Corporation website.

<sup>•</sup>All specifications are subject to change without notice.