
CDE2 Modular ToR Switch Inlet Duct for Net-Access™ S-Type Cabinets



specifications

The inlet duct shall be designed using CFD modeling and actual thermal lab verification, and shall be compatible with Cisco^ Nexus N2K and Catalyst 4948E. The inlet duct shall optimize thermal performance by channeling air directly from the cold aisle to the switch inlet decreasing operating temperature. The passive inlet duct shall enable higher temperature set points in the data center resulting in reduced energy costs. The modular duct shall be capable of being installed in retro-fit applications and allow access to fan and power supply modules without disrupting existing in-cabinet equipment and cabling.



technical information

Overall dimensions: CDE2: 29.0"L x 19.0"W x 3.5"H (737mm x 449mm x 88mm)

key features and benefits

| Provides a cool air path to the switch | Increases energy efficiency in ToR applications and allows high density server applications |
|---|--|
| Inlet duct for uniform and low impedance flow distribution within switch: N2K-C2148T-1GE, N2K-C2224TP-1GE, N2K-C2232PP-10GE, N2K-C2248TP-1GE, WS-C4948E-F, WS-C4948E-F-S, and WS-C4948E-F-E | Verified interoperability for increased network reliability |
| Passive inlet duct for cool air to the switch | No additional moving parts or power required for a more reliable, efficient, economical and environmentally friendly system |
| Day one or two installation | Eliminates the requirement to replace or disturb existing cabinets, equipment and infrastructure for lower capital expenditures and minimized risk |
| Enables installation in 19 inch 4 post racks and cabinets | Can be used with existing infrastructure for lower capital expenditures |
| Allows for installation in cabinets with mounting depths from 24 – 30" (610 – 762mm) | Allows greater network flexibility and reliability |
| Allows access to power supplies and fan blades | Allows ease of maintenance |
| Support bracket supports switch during installation | Allows single person ease of switch installation |

<u>applications</u>

Top of Rack (ToR) switches, such as the Cisco^ Nexus 2000 series, are designed to meet the server-access networking requirements of the virtualized data center. When deployed within server cabinets or racks, the modular duct provides a cool air

path to the air intakes of the switch. By providing a path for cool air to the switch, data center temperature set points can be raised – resulting in higher energy efficiencies and lower operating costs.

^Cicso is a registered trademark of Cisco Technology, Inc.

www.panduit.com

Inlet Duct for ToR Switching Applications

Cisco^ Inlet Duct N2K-C2148T-1GE, N2K-C2224TP-1GE, N2K-C2232PP-10GE, N2K-C2248TP-1GE, WS-C4948E-F-S, and WS-C4948E-F-S, and

CDE2

Net-Access™ S-Type Cabinets for use in Hot Aisle/Cold Aisle Applications

Single front perforated door, split perforated rear doors

| 600mm W x 42 RU x 1067mm D: | S621*^† |
|--------------------------------|---------|
| 600mm W x 45 RU x 1067mm D: | S651*^† |
| 600mm W x 48 RU x 1067mm D: | S681*^† |
| 600mm W x 42 RU x 1219mm D: | S622*^† |
| 600mm W x 45 RU x 1219mm D: | S652*^† |
| 600mm W x 48 RU x 1219mm D: | S682*^† |
| 700mm W x 42 RU x 1067mm D: | S721*^ |
| 700mm W x 45 RU x 1067mm D: | S751*^ |
| 700mm W x 48 RU x 1067mm D: | S781*^ |
| 700mm W x 42 RU x 1219mm D: | S722*^ |
| 700mm W x 45 RU x | |

800mm W x 42 RU x 1067mm D:

700mm W x 48 RU x 1219mm D:

1219mm D:

800mm W x 45 RU x 1067mm D: 800mm W x 48 RU x 1067mm D:

800mm W x 42 RU x 1219mm D: 800mm W x 45 RU x 1219mm D:

800mm W x 48 RU x 1219mm D:

Accessories

D-ring kit for full length POU bracket 25mm (1 inch) deep: D-ring kit for full length POU bracket 60mm (2.4 inch) deep: L-ring kit for full length POU bracket 40mm

POU bracket 40mm (1.6 inch) deep: L-ring kit for full length

L-ring kit for full length POU bracket 70mm (2.8 inch) deep: S1DR

S2DR

S752*^

S782*^

S821*^

S851*^††

S881*^

S822*^


S852*^


S882*^

S1LR

S2LR

CDE2 Modular ToR Switch Inlet Duct for Net-Access™ S-Type Cabinets

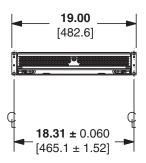


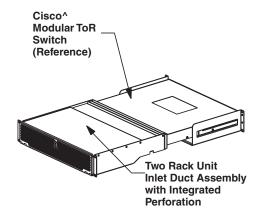


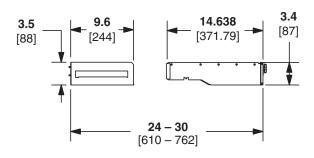
CDE2

17.7 [449]









Accessories

45 RU 1070mm split/hinged S51SPH side panel - black: 45 RU 1070mm split/hinged S51SPHW side panel - white: 45 RU 1200mm split/hinged side panel – black: S52SPH 45 RU 1200mm split/hinged S52SPHW side panel - white: SCSTR4 Casters: 45 RU finger kit -100mm (4") long: SN15F 45 RU finger kit -150mm (6") long: SN25F Cool Boot ® Cabinet Top Air Sealing Fitting for 6.5 x 6.5 CTGN6X6 cabinet top opening: Cool Boot ® Cabinet Top Air Sealing Fitting for 3.5 x 5 CTGN3X5 cabinet top opening: Cool Boot ® Cabinet Top Air Sealing Fitting for 1 x 5 CTGN1X5 cabinet top opening: Cabinet top cable protection bezel for 6.5 x 6.5 cabinet

*Indicates Net-Access™ S-Type Cabinet. Replace * with: 1 = 1 side panel, 2 = 2 side panels, or 9 = no side panels.

Cabinet top cover and cable protection bezel for 3.5 x 5

cabinet top opening: Cabinet top cover and cable protection bezel for 1 x 5

cabinet top opening:

CTCN6X6

CTCN3X5

CTCN1X5

top opening:

^Indicates optional colors. Replace ^ with: B = Black or W = White.

†Add suffix P to the end of the part number for Zero RU QuickNet™ Vertical Patching Rails.

††Add suffix F to the end of the part number for cable management.

^Cicso is a registered trademark of Cisco Technology, Inc.

Dimensions are in inches. [Dimensions in brackets are metric].

WORLDWIDE SUBSIDIARIES AND SALES OFFICES

PANDUIT CANADA Markham, Ontario cs-cdn@panduit.com Phone: 800.777.3300 PANDUIT EUROPE LTD. London, UK cs-emea@panduit.com Phone: 44.20.8601.7200 PANDUIT SINGAPORE PTE. LTD. Republic of Singapore cs-ap@panduit.com Phone: 65.6305.7575 PANDUIT JAPAN Tokyo, Japan cs-japan@panduit.com Phone: 81.3.6863.6000 PANDUIT LATIN AMERICA Guadalajara, Mexico cs-la@panduit.com Phone: 52.33.3777.6000 PANDUIT AUSTRALIA PTY. LTD. Victoria, Australia cs-aus@panduit.com Phone: 61.3.9794.9020

For a copy of Panduit product warranties, log on to www.panduit.com/warranty





Contact Customer Service by email: cs@panduit.com or by phone: 800.777.3300 and reference RKSP105

