CTLHR10-06

SURFACE MOUNT SILICON HYPERFAST RECOVERY RECTIFIER 10 AMP, 600 VOLT





www.centralsemi.com

DESCRIPTION:

The CENTRAL SEMICONDUCTOR CTLHR10-06 is a HyperFast power rectifier designed for high voltage, high frequency applications such as PFC that require a low profile, high power density package.

MARKING CODE: CHR1006

APPLICATIONS:

- Power Factor Correction (PFC)
- Motor control
- Power management
- DC-DC output rectification

FEATURES:

- HyperFast recovery time (22ns TYP)
- Low reverse leakage current (1.2µA TYP)
- Low profile 1.2mm MAX package height

MAXIMUM RATINGS: (TA=25°C)	SYMBOL		UNITS
Peak Repetitive Reverse Voltage	V_{RRM}	600	V
DC Blocking Voltage	V_{R}	600	V
RMS Reverse Voltage	V _{R(RMS)}	420	V
Average Forward Current (T _L =90°C)	Îo	10	Α
Peak Forward Surge Current, tp=8.3ms	I _{FSM}	150	Α
Operating and Storage Junction Temperature	T _J , T _{stg}	-65 to +175	°C
Thermal Resistance (Note 1)	$\Theta_{\sf JL}$	10	°C/W
Thermal Resistance (Note 1)	$\Theta_{\sf JA}$	23	°C/W

ELECTRICAL CHARACTERISTICS: (T_A=25°C unless otherwise noted) **TEST CONDITIONS** UNITS SYMBOL TYP MAX V_R=600V 10 1.2 μΑ I_R V_R=600V, T_A=150°C 500 uА I_R I_R=0.5mA 600 ٧ BV_{R} V_{F} I_F=10A 1.6 1.7 V_{F} $I_F=10A, T_A=125$ °C 1.15 V I_F=10A, T_A=-40°C V_{F} 1.8 V_R =4.0V, f=1.0MHz рF C_{J} 42 I_F =10A, V_R =400V, di/dt=200A/ μ s 22 25 ns t_{rr}

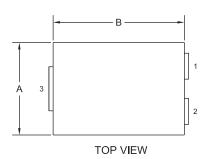
Notes: (1) FR-4 epoxy PCB with 25cm² copper pad area.

CTLHR10-06

SURFACE MOUNT SILICON **HYPERFAST** RECOVERY RECTIFIER 10 AMP, 600 VOLT




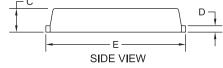
TLM364 CASE - MECHANICAL OUTLINE

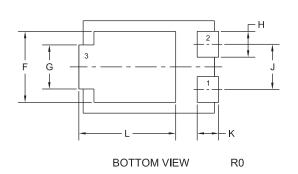


DIMENSIONS					
	INCHES		MILLIMETERS		
SYMBOL	MIN	MAX	MIN	MAX	
Α	0.167	0.172	4.25	4.35	
В	0.238	0.243	6.05	6.15	
С	0.039	0.048	1.00	1.20	
D	0.009	0.014	0.25	0.35	
E	0.250	0.262	6.35	6.65	
F	0.128	0.136	3.25	3.45	
G	0.076	0.085	1.95	2.15	
Н	0.044	0.052	1.10	1.30	
J	0.083		2.10		
K	0.035	0.044	0.90	1.10	
L	0.171	0.183	4.35	4.65	
TI M364 (PE\/:P0)					

TLM364 (REV:R0)

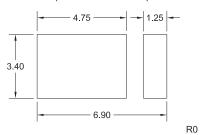






SUGGESTED MOUNTING PADS

(Dimensions in mm)



LEAD CODE:

- 1) Anode
- 2) Anode
- 3) Cathode

MARKING CODE: CHR1006

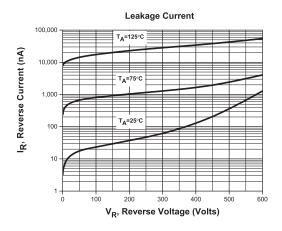
R1 (27-February 2014)

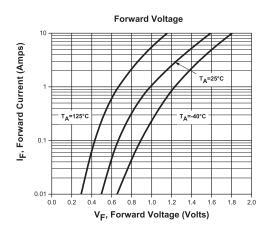
CTLHR10-06

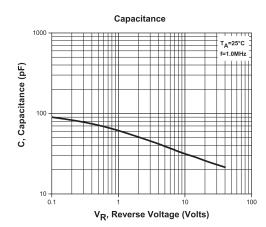
SURFACE MOUNT SILICON HYPERFAST RECOVERY RECTIFIER 10 AMP, 600 VOLT

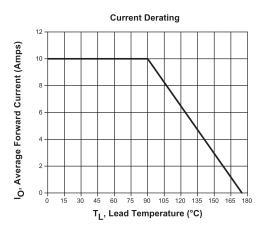


TYPICAL ELECTRICAL CHARACTERISTICS









OUTSTANDING SUPPORT AND SUPERIOR SERVICES



PRODUCT SUPPORT

Central's operations team provides the highest level of support to insure product is delivered on-time.

- Supply management (Customer portals)
- · Inventory bonding
- · Consolidated shipping options

- · Custom bar coding for shipments
- · Custom product packing

DESIGNER SUPPORT/SERVICES

Central's applications engineering team is ready to discuss your design challenges. Just ask.

- Free guick ship samples (2nd day air)
- Online technical data and parametric search
- SPICE models
- · Custom electrical curves
- · Environmental regulation compliance
- · Customer specific screening
- · Up-screening capabilities

- Special wafer diffusions
- PbSn plating options
- Package details
- Application notes
- · Application and design sample kits
- Custom product and package development

REQUESTING PRODUCT PLATING

- 1. If requesting Tin/Lead plated devices, add the suffix "TIN/LEAD" to the part number when ordering (example: 2N2222A TIN/LEAD).
- 2. If requesting Lead (Pb) Free plated devices, add the suffix "PBFREE" to the part number when ordering (example: 2N2222A PBFREE).

CONTACT US

Corporate Headquarters & Customer Support Team

Central Semiconductor Corp. 145 Adams Avenue Hauppauge, NY 11788 USA

Main Tel: (631) 435-1110 Main Fax: (631) 435-1824

Support Team Fax: (631) 435-3388

www.centralsemi.com

Worldwide Field Representatives: www.centralsemi.com/wwreps

Worldwide Distributors:

www.centralsemi.com/wwdistributors

For the latest version of Central Semiconductor's **LIMITATIONS AND DAMAGES DISCLAIMER**, which is part of Central's Standard Terms and Conditions of sale, visit: www.centralsemi.com/terms

www.centralsemi.com (001)